

WWW. EDITOOTASE. COM



Imagine design create

Changing What You Expect From a Laser

In 1988 Epilog Laser became the very first manufacturer of small-format laser engraving systems. Epilog's revolutionary systems opened the world's eyes, not only to what could be accomplished with a laser, but how easy a laser is to use. After many firsts in laser technology, Epilog is proud to still be known throughout the world as the name in small-format laser systems.

Explore our laser brochure to learn more about our 100% made-in-the-USA laser systems and to find out why Epilog Laser has been the top choice of engravers for over 25 years.

After you have reviewed our brochure, give our Sales Team a call at +1 303.277.1188 with any questions or to set up a demonstration.

The Leader in Engineering



The heart of our company is our people. The soul of our company is our customers. The core of our company is our engineering.

e are an engineering company at our core. Every aspect of our laser systems is designed and engineered for excellence.

We build our laser systems to last. Put our systems to the test by running the most detailed graphics at the highest speeds. Shake our chassis and feel how rigid it is. Bring in your most diligent engineer and let them be impressed.

Since 1988, when we manufactured the very first small-format laser engraving system, we have been known throughout the world as the leader in laser system design and engineering. In fact, our pioneering technology and innovative solutions are at the core of most lasers currently on the market. From our system speed, to the engraving quality, to the long life of our machinery, you won't find a better built machine on the market.

What is a CO2 Laser System?


The best way to describe how our lasers work is to compare the system to your printer. Using similar technology, we take the images you typically print to paper, but instead we fire a CO2 laser beam that engraves and cuts your design on a wide variety of materials.

We've designed our systems to be the safest, easiest-to-use machinery on the market. Additionally, all of our systems are interlocked for safety and can be used in any environment - from the shop floor, to the office, even in your home.

Proud to be Made in the USA

In a time when products manufactured in the USA have become increasingly hard to find, Epilog Laser is proud to say that all of our laser systems are manufactured in our high-tech manufacturing facility located in the foothills of the Rocky Mountains in Golden, CO. From conception to completion, our systems are 100 percent USA-made.





Business Opportunities

Electronics Engraving

Wood Engraving & Cutting

Marble & Stone Etching

Glass Etching

Corporate Giveaways

Laptop & MP3 Player Customization

Acrylic & Wood Signage

Wedding Memorabilia

Nameplates & Desksets

Appliqués

Toys & Games

Wooden Models

Photo Albums

Holiday Decorations

Laser Cut Cards & Invitations

Custom Jewelry

Corporate & Sporting Awards

Acrylic Plaques

Photo Frames

One-of-a-Kind Gifts

Engraved Mirrors

Architectural Models

Custom Pet Tags

Inlaid Signage

3D Models

Engraved Denim Jeans

Photo Engraving

Barcode Engraving

Logo Engraving on Parts

Tool Identification

Medical Part Marking

And much more!

Materials

	Engrave	Cut
Wood	ж	×
Acrylic	×	×
Glass	×	
Coated metals	×	
Ceramics	×	
Delrin	×	×
Cloth	×	×
Leather	×	×
Marble	×	
Matboard	×	×
Melamine	×	×
Paper	×	×
Mylar	×	×
Pressboard	×	×
Rubber	×	×
Wood veneer	×	×
Fiberglass	×	×
Painted metals	×	
Tile	×	
Plastic	×	×
Cork	×	×
Corian	×	×
Anodized aluminum	×	
Twill	×	×
Stainless steel	*	
Brass	*	
Titanium	*	
Bare metal	*	

^{*} CO2 lasers will mark bare metals when coated with a metal marking solution. For more information, call (+1) 303-277-1188.



Features Designed to Make Job Setup Quick and Easy

Ethernet/USB/Wireless Networking

There has never been a laser system that's as easy to set up as an Epilog. All Epilog Laser systems are true network devices with a true Ethernet connection (16 times faster than USB connectivity), a USB connection, or you can even connect wirelessly through a router. We've designed the laser to work like a printer, while being safe enough to use in an office environment.







Design Your Project in the Software of Your Choice

We've designed the lasers to work with the best graphic design program available - the one you're already using! Our open-architecture software design allows you to use almost any Windows®-based software to design your projects, so you're spending your time learning to engrave and cut, not learning new software. CorelDRAW, Illustrator, Photoshop, AutoCAD, and many other programs can all be used to create your designs. What does this mean to you? Flexibility. Anyone who can operate a computer can operate the laser. There's no long, expensive training process required to keep your laser running.

Laser Dashboard: An Easy-to-Use Print Driver

To make the laser as easy to use as possible, we have developed an intuitive print driver that we call our Laser Dashboard which acts as your interface to the laser. Instead of a complicated, proprietary software program, all you need to do is install the laser just like you would a printer, then use the Dashboard to print your files to the laser. It's that easy! All of the settings for the laser are available from the driver, including:

- Speed
- Stamp Mode
- Auto Focus

Power

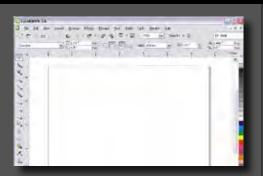
Color Mapping

Resolution

- 3D Mode
- Center-Center Engraving


- Photo dithering patterns
- Vector Sorting
- Saved material settings
- Firmware updates

How to Create a Project



Setup Your Page

Create a new page in your graphic software and set the page size to match the size of the piece you will be engraving.



Import Your Image

Import or create your own initial design. It can be in any graphic format - but the higher the quality, the better the engraving will turn out!



Add Text

Add any text you want to include and finish your design just like you would if printing the image to paper.



Print to the Laser

Send your image to the laser. In the print driver you'll select the laser parameters you want to use, or select a preset material setting from Epilog's extensive database.




And Start Engraving

Select your file at the laser, put your engraving material in the machine, shut the door, and press GO. The laser will do the rest!



Epilog Zing Starter Series





Affordable, High-Quality Engraving

When Epilog Laser designs an entry-level system, it's anything but entry-level quality. We are renowned for our systems' unmatched engraving detail, and we've carried that through to our Zing Laser Starter Series.

Easy to Set Up and Begin Engraving

If you already use any graphic design software, you can be up and running on the Epilog Zing Laser in no time. Just install the print driver and start creating your projects!

- There is no special software to learn (no expensive training of new employees.)
- Receive free, ongoing access to our Virtual Training Suite.
- Hook up your laser through USB or Ethernet connections or even wirelessly with a router.

The Epilog Zing 16 Laser

Small-size, entry-level laser system that is perfect for starting a business or to operate out of your home, office or school.

- Affordable pricing for the entry-level user.
- 16" x 12" x 4.5" (406 x 305 x 114 mm) work area is a great size for custom engraving individual pieces.
- Power choices of 30 or 40 watts.

The Epilog Zing 24 Laser

Larger work area and more features make this laser an affordable choice for those needing more features than an entry-level machine.

- 24" x 12" x 7.75" (610 x 305 x 197 mm) work area.
- Radiance™ High-Resolution Optics for a smaller laser spot size across the table.
- Power choices up to 60 watts to engrave faster and cut through thicker materials.
- Epilog's Super-Silent™ cooling fans for quiet operation.
- Easy-Access, Drop-Down Door for inserting a jig of parts in the system.

Can I Start a Business with an Epilog Zing?

The Epilog Zing Laser is becoming a fast favorite for those looking to start a profitable business. The affordable price coupled with the system's versatility are an ideal combination. Plus, with low lease-to-own monthly payment options, you can pay for the system as you make money!

The Path to a Successful Engraving Business



Epilog offers a guidebook to starting your own laser business that lays the groundwork for establishing your own business. This valuable resource includes information on preparing a business plan, pricing structures, marketing and more!

www.epiloglaser.com/guide

Epilog Zing Laser FAQs

Q: Can your Starter Series create the same quality engravings that I see from the rest of Epilog's product line?

A: Yes! Even our famous Aztec Calendar sample is engraved on the Epilog Zing Laser. The Epilog Zing is not as fast as our Legend or Fusion Series, but the image quality is pure Epilog.

Q: Does the same laser work on every material you show?

A: Yes! From wood to acrylic to marble to glass, just adjust your speed and power settings for the different materials you want to engrave.

Q:Can I make money with an Epilog Zing Laser?

A: Yes! Personalization and customization of products is in high demand and adds amazing value to any product you create.

Q: How difficult is it to get started engraving on the Epilog Zing?

A: If you know how to use graphic design software, you can be up and running in minutes. Initially, there will be a bit of trial and error to learn what power and speeds to use with different materials, but we include a comprehensive guide with your system that has recommended laser settings for common materials.





Why the Epilog Zing Laser?

Of all the low-cost laser systems on the market, why is the Epilog Zing the top choice for most laser buyers? The Epilog Zing is unique in its ability to provide you with highresolution engraving and cutting at a very low cost.

- You can network the laser to several computers with a standard Ethernet connection.
- Epilog's Virtual Training Suite will walk you through several projects - and you'll have finished samples when you are done!
- Our made-in-the-USA quality is unmatched.
- We have an unbeatable technical support team that will get (and keep) you up and running.

Stunning engraving results will keep customers coming back to your business. Without sacrificing quality, Epilog allows you to get the machine you need at a price you can afford.

Engrave a high-resolution image on an Epilog Zing and a competitor's machine - you'll see that the Zing Laser is the choice for high-quality engraving at the fastest speeds for an entry-level laser system.

Epilog Zing Starter Series

Epilog Zing Features		
	Zing 16	Zing 24
Made-in-the-USA Quality: 100% designed, engineered, and built in Golden, CO.	x	×
Laser Dashboard™: Our print driver where you can choose from the Zing's many features.	ж	ж
Waveguide Laser Tubes: Long-lasting, all-metal tubes for the best engraving quality.	ж	×
High-Speed Stepper Motors: Faster stepper motors that provide high-resolution engravings.	ж	×
Raster/Vector Color Mapping: Change your speed and power by using color settings.	ж	×
Air Assist Curtain: Remove heat and combustible gases from the cutting surface.	ж	×
3D and Stamp Engraving Settings: Etch and cut stamps or create 3D effects on your engraving.	ж	ж
Networking Choices: USB and Ethernet connections, or connect wirelessly with a router.	ж	×
Lenses Rated to 500 Watts: Highest-quality lenses provide long life and higher resolutions.	ж	ж
Moveable Home Position: Engrave oddly-shaped items easily by setting a new home position.	ж	×
Red Dot Pointer: Provides a visible laser beam to help position your projects.	ж	×
Super-Silent™ Cooling Fans: Quiet operation by reducing the time fans are turned on.	ж	×
Radiance™ Beam Enhancing Optics: Higher-resolution optics for detailed engraving.		×
Easy-Access, Drop-Down Door: Front-access door for the laser system.		ж
Compatibility with Rotary Attachment: Engrave glasses and mugs with the optional rotary.		×



Red Dot Pointer

This is one of our customers' favorite features, as it provides a visible red laser beam that indicates the exact laser engraving or cutting location within the engraving table. Use the Red Dot Pointer to preview your engraving or cutting position on uniquely-shaped items.




Waveguide™ Laser Tubes

Different types of laser tubes produce different types of laser beams. Oval-shaped beams, inconsistent power stability and slow switching rates all contribute to less-than-stellar engravings that are not as crisp and clean as engravings produced by an Epilog. Our patented Waveguide laser technology simply produces the best results.

Waveguide laser tubes:

- Produce the best beam quality in the industry.
- Have higher CO2 gas pressure.
- Operate with faster switching rates and a smaller bore.
- Are made of metal (not glass!) for a long life.



High-Speed Stepper Motors

The Zing Laser Starter Series utilizes high-speed stepper motors to drive the laser positioning. Designed for affordability and quality, these stepper motors provide the highest quality engraving results that you've come to expect from all of Epilog's laser engraving and cutting systems.



Crystal Clear™ Optics System


If any part of the laser system becomes contaminated through use, none of the other parts can work properly. With this in mind, we designed the Crystal Clear™ Optics System to ensure years of exceptional performance.

Industrial grade ZnSe lenses and single crystal silicon mirrors rated to over 500 watts are used in all of our laser systems. We've designed the system with easily-removable lenses to make maintenance quick and easy to perform without tools.

Air Assist Curtain

By directing a constant stream of compressed air across the cutting surface, the possibility of flaming, scorching and charring is greatly reduced when working with materials such as wood, acrylic and rubber.

The Air Assist assembly can be easily connected to a standard compressed air supply (30 psi / 2.07 bar max) or the optional stand-alone compressor offered by Epilog.



Epilog Zing Laser Optional Accessories

Vector Grid

When you are cutting through materials, the Zing's Vector Grid will quickly become one of your favorite accessories. The grid raises the material you're cutting off the table, which dramatically reduces back-side burning on any material you cut. The air space below the vector grid is connected to the exhaust, so smoke is removed not only from the top side of the material, but also from the underside.

Air Compressor

Attach Epilog's Air Compressor to the Air Assist Curtain to direct a constant stream of air over the work surface. This high-quality compressor ensures you get excellent cutting results every time you use your system. This air compressor unit feeds 30 psi (2.07 bar) of air through the Air Assist structure, giving you the best cutting results available.

Zing 24 Rotary Attachment

Engrave wine bottles, mugs, glasses, flashlights or any other cylindrical item up to 5.25" (133.4 mm) in diameter on the Epilog Zing 24 Laser. So intuitive and easy to use, you can switch from one glass to the next in seconds - without even removing the attachment from the engraver! In addition, our proprietary design provides accurate image scaling, so there's no need to input diameter or circumference calculations.



}

Epilog Legend Series Laser Systems



Epilog Mini 18

Looking for a system that features the latest technology with faster engraving times than the Starter Series, but still offers a small work area? The Epilog Mini 18 Laser is an ideal way to break into our Legend Series.

- High-speed servo motors and linear encoder driven.
- Automatic focusing to the perfect focal distance from the lens.
- Engrave at 1200 dots per inch quality.
- 18" x 12" x 4" (457 x 305 x 102 mm) work area.

Epilog Mini 24 Laser

With a convenient table size of 24" x 12" (610 x 305 mm), the Mini 24 is the perfect size to fit pre-cut laserable materials. The high quality engraving across the entire table is a result of the highest-quality components, including linear encoders for perfect laser positioning, high-speed servo motors, and our Radiance $^{\text{TM}}$ Optics.

- Radiance™ High-Resolution Optics for a smaller laser spot size across the table.
- Easy-Access Drop-Down Door for loading jigs from the front of the machine.
- 24" x 12" x 5.5" (610 x 305 x 140 mm) engraving area.





Epilog Helix Laser

For engravers looking to work with larger engraving pieces, the Epilog Helix is an ideal choice. The Helix's generous 24" x 18" x 8.5" (610 x 457 x 216 mm) engraving area will allow you to engrave multiple pieces as well as thicker materials.

- Radiance™ High-Resolution Optics for a smaller laser spot size across the table.
- Easy-Access Drop-Down Door for loading jigs from the front of the machine.
- Easy-Access Storage Stand to easily move your laser throughout your office, workshop or school.

Features of the Epilog Legend Series

Adde-in-the-USA Quality: Designed, engineered and built in Golden, CO. Accupoint™ Motion Control: Firing the laser in the right place at the right time. Asser Dashboard™: Our print driver where you can choose from many engraving features. An inear Encoders: Highest-quality engraving from the most precise motion control system. An inear Encoders: Highest-quality engraving from the most precise motion control system. An inear Encoders: Highest-quality engraving from the most precise motion control system. An inear Encoders: Highest-quality engraving from the most precise motion control system. An inear Encoders: Highest-quality engraving from the most precise motion control system. An inear Encoders: Highest-quality engraving designed to last the life of the machine. An inear Encoders: Highest-quality engraving designed to last the life of the machine. An inear Encoders: Highest-graving, all-metal tubes for the best engraving quality. An inear Encoders: Under Stater servo motors that provide high-resolution engraving. An inear Encoders: Faster servo motors that provide high-resolution engraving. An inear Encoders: Faster servo motors that provide high-resolution engraving. An inear Encoders: Faster servo motors that provide high-resolution engraving. An inear Encoders: Faster servo motors that provide high-resolution engraving. An inear Encoders: Faster servo motors that provide high-resolution engraving. An inear Encoders: Faster servo motors that provide high-resolution engraving. An inear Encoders: Faster servo motors that provide high-resolution engraving. An inear Encoders: Faster servo motors that provide high-resolution engraving. An inear Encoders: Paster servo motors that provide high-resolution engraving. An inear Encoders: Engrave designed and power by using color settings. An inear Encoders: Paster servo motors that provide high-resolution engraving. An inear Encoders: Paster servo motors that provide high-resolution engraving. An inear Encoders: Paster servo motors that provi	Nini .	24	elix
aser Dashboard™: Our print driver where you can choose from many engraving features. inear Encoders: Highest-quality engraving from the most precise motion control system. inear Encoders: Highest-quality engraving from the most precise motion control system. inong-Lasting Bearings: Stainless steel bearings designed to last the life of the machine. icevlar Belts: Our precision drive belts are made from B-style Kevlar for superior longevity. Vaveguide Laser Tubes: Long-lasting, all-metal tubes for the best engraving quality. iligh-Speed Servo Motors: Faster servo motors that provide high-resolution engraving. iteratory Color Mapping: Change your speed and power by using color settings. iteratory Color Mapping: Change your speed and power by using color settings. iteratory Color Mapping: Change your speed and power by using color settings. iteratory Color Mapping: Change your speed and power by using color settings. iteratory Color Mapping: Change your speed and power by using color settings. iteratory Color Mapping: Change your speed and power by using color settings. iteratory Color Mapping: Change your speed and power by using color settings. iteratory Color Mapping: Change your speed and power by using color settings. iteratory Color Mapping: Change your speed and power by using color settings. iteratory Color Mapping: Change your speed and power by using color settings. iteratory Color Mapping: Change your speed and power by using color settings. iteratory Color Mapping: Change your speed and power by using color settings. iteratory Color Mapping: Change your speed and power by using color settings. iteratory Color Mapping: Change your engraving. iteratory Color Mapping: Change your engraving. iteratory Color Mapping: Change your engraving. iteratory Color Mapping: Change your engraving tube for subject your projects. iteratory Color Mapping: Change your projects. iteratory Color Mapping: Change your projects. iteratory Color Mapping: Change your projects. iteratory Color Mapping:	c	×	×
inear Encoders: Highest-quality engraving from the most precise motion control system. In cong-Lasting Bearings: Stainless steel bearings designed to last the life of the machine. In cong-Lasting Bearings: Stainless steel bearings designed to last the life of the machine. In cong-Lasting Bearings: Stainless steel bearings designed to last the life of the machine. In cong-Lasting Bearings: Stainless steel bearings designed to last the life of the machine. In cong-Lasting Bearings: Stainless steel bearings designed to last the life of the machine. In cong-Lasting Bearings: Long-lasting, all-metal tubes for the best engraving quality. In cong-Lasting Bearings: Etch and tubes for the best engraving quality. In cong-Lasting Bearings: Etch and provide high-resolution engraving. In cong-Lasting Settings: Etch and cut stamps or create 3D curves on your engraving. In cong-Lasting Bearings: Etch and cut stamps or create 3D curves on your engraving. In cong-Lasting Bearings: Etch and cut stamps or create 3D curves on your engraving. In cong-Lasting Bearings: Etch and cut stamps or create 3D curves on your engraving. In consess Rated to 500 Watts: Highest-quality lenses provide long life and higher resolutions. In consess Rated to 500 Watts: Highest-quality lenses provide long life and higher resolutions. In cong-Lasting Bearings: Etch and cut stamps or create 3D curves on your engraving. In cong-Lasting Bearings: Etch and cut stamps or create 3D curves on your engraving. In cong-Lasting Bearings: Etch and cut stamps or create 3D curves on your engraving. In cong-Lasting Bearings: Etch and cut stamps or create 3D curves on your engraving. In cong-Lasting Bearings: Etch and cut stamps or create 3D curves on your engraving. In cong-Lasting Bearings: Etch and cut stamps or create 3D curves on your engraving. In cong-Lasting Bearings: Etch and cut stamps or create 3D curves on your engraving. In cong-Lasting Bearings: Etch and cut stamps or create 3D curves on your engraving. In cong-Lasting Bearings: E	K	×	×
cong-Lasting Bearings: Stainless steel bearings designed to last the life of the machine. Seviar Belts: Our precision drive belts are made from B-style Kevlar for superior longevity. Waveguide Laser Tubes: Long-lasting, all-metal tubes for the best engraving quality. Itigh-Speed Servo Motors: Faster servo motors that provide high-resolution engraving. Raster/Vector Color Mapping: Change your speed and power by using color settings. It assist: Remove heat and combustible gases from the cutting surface. It assist: Remove heat and combustible gases from the cutting surface. It as a state provide a comparity of the correct focal distance. It as a state provide and Ethernet connections, or connect wirelessly with a router. It as a state to 500 Watts: Highest-quality lenses provide long life and higher resolutions. It as a state to 500 Watts: Highest-quality lenses provide long life and higher resolutions. It as a state to 500 Watts: Highest-quality lenses provide long life and higher resolutions. It as a state to 500 Watts: Highest-quality lenses provide long life and higher resolutions. It as a state to 500 Watts: Highest-quality lenses provide long life and higher resolutions. It as a state to 500 Watts: Highest-quality lenses provide long life and higher resolutions. It as a state to 500 Watts: Highest-quality lenses provide long life and higher resolutions. It as a state to 500 Watts: Highest-quality lenses provide long life and higher resolutions. It as a state to 500 Watts: Highert-quality lenses provide long life and higher resolutions. It as a state to 500 Watts: Highert-quality lenses provide long life and higher resolution. It as a state to 500 Watts: Highert-quality lenses provide long life and higher resolution. It as a state to 500 Watts: Highert-quality lenses provide long life and higher resolution. It as a state to 500 Watts: Highert-quality lenses provide long life and higher resolution. It as a state to 500 Watts: Highert-quality lenses provide long life and higher resolution	K	×	×
Reviar Belts: Our precision drive belts are made from B-style Kevlar for superior longevity. Waveguide Laser Tubes: Long-lasting, all-metal tubes for the best engraving quality. Itigh-Speed Servo Motors: Faster servo motors that provide high-resolution engraving. Rester/Vector Color Mapping: Change your speed and power by using color settings. It Assist: Remove heat and combustible gases from the cutting surface. It Assist: Remove heat and combustible gases from the cutting surface. It Auto Focus: Automatically focus the engraving table to the correct focal distance. It Deand Stamp Engraving Settings: Etch and cut stamps or create 3D curves on your engraving. It Etworking Choices: USB and Ethernet connections, or connect wirelessly with a router. It enses Rated to 500 Watts: Highest-quality lenses provide long life and higher resolutions. It would be home Position: Engrave oddly-shaped items easily by setting a new home position. It ded Dot Pointer: Provides a visible laser beam to help position your projects. It compatibility with Rotary Attachment: Engrave glasses and mugs with the optional rotary. Integrated Vector Cutting Grid: Lifts the piece being cut to reduce back-side burning. Integrated Vacuum Table: Holds down thin sheet stock. It is pre-Silent™ Cooling Fans: Quiet operation by reducing time fans are turned on. It is premanent Job Storage: Store as many as 10 jobs up to 2MB in size. It is premanent Job Storage: Store as many as 10 jobs up to 2MB in size. It is premanent Job Storage: Store as many as 10 jobs up to 2MB in size. It is premanent Job Storage: Store as many as 10 jobs up to 2MB in size. It is premanent Job Storage: Store as many as 10 jobs up to 2MB in size. It is premanent Job Storage: Store as many as 10 jobs up to 2MB in size. It is premanent Job Storage: Store as many as 10 jobs up to 2MB in size. It is premanent Job Storage: Store as many as 10 jobs up to 2MB in size. It is premanent Job Storage: Store as many as 10 jobs up to 2MB in size. It is premanent Job	K	×	×
Vaveguide Laser Tubes: Long-lasting, all-metal tubes for the best engraving quality. Itigh-Speed Servo Motors: Faster servo motors that provide high-resolution engraving. Itigh-Speed Servo Motors: Faster servo motors that provide high-resolution engraving. Itigh-Speed Servo Motors: Faster servo motors that provide high-resolution engraving. Itigh-Speed Servo Motors: Faster servo motors that provide high-resolution engraving. Itigh-Speed Servo Motors: Faster servo motors that provide high-resolution engraving. Itigh-Speed Servo Motors: Change your speed and power by using color settings. Itigh-Speed Servo Motors: Change your speed and power by using color settings. Itigh-Speed Servo Motors: Change your speed and power by using color settings. Itigh-Speed Servo Motors: Change your speed and power by using color settings. Itigh-Speed Servo Motors: Change your seed and power by using color settings. Itigh-Speed Servo Motors: Change your seed and power by using color settings. Itigh-Speed Servo Motors: Change your seed and power by using color settings. Itigh-Speed Servo Motors: Each and cut stamps or create 3D curves on your engraving. Itigh-Speed Servo Motors: Etch and cut stamps or create 3D curves on your engraving. Itigh-Speed Settings. Itigh-Speed Settings. Itigh-Speed Settings. Itigh-Speed Settings. Itigh-Speed Settings. Itigh-Speed Action Settings. Itigh-Speed Settings. Itigh-Speed Action Settings	K	×	×
Action of the position: Engrave oddly-shaped items easily by setting a new home position. Action Pointer: Provides a visible laser beam to help position your projects. Action Pointer: Provides a visible laser beam to help position your projects. Action Pointer: Provides a visible laser beam to help position your projects. Action Pointer: Provides a visible laser beam to help position your projects. Action Pointer: Provides a visible laser beam to help position your projects. Action Pointer: Provides a visible laser beam to help position your projects. Action Pointer: Provides a visible laser beam to help position your projects. Action Pointer: Provides a visible laser beam to help position your projects. Action Pointer: Provides a visible laser beam to help position your projects. Action Pointer: Provides a visible laser beam to help position your projects. Action Pointer: Provides a visible laser beam to help position your projects. Action Pointer: Provides a visible laser beam to help position your projects. Action Pointer: Provides a visible laser beam to help position your projects. Action Pointer: Provides a visible laser beam to help position your projects. Action Pointer: Provides a visible laser beam to help position your projects. Action Pointer: Provides a visible laser beam to help position your projects. Action Pointer: Provides a visible laser beam to help position your projects. Action Pointer: Provides a visible laser beam to help position your projects. Action Pointer: Provides a visible laser beam to help position your projects. Action Pointer: Provides a visible laser beam to help position your projects. Action Pointer: Provides a visible laser beam to help position your projects. Action Pointer: Provides a visible laser beam to help position your projects. Action Pointer: Provides a visible laser beam to help position your projects. Action Pointer: Provides a visible laser beam to help position your projects. Action Pointer: Provides a visible laser beam to help posit	c	×	×
Raster/Vector Color Mapping: Change your speed and power by using color settings. Air Assist: Remove heat and combustible gases from the cutting surface. Auto Focus: Automatically focus the engraving table to the correct focal distance. BiD and Stamp Engraving Settings: Etch and cut stamps or create 3D curves on your engraving. Betworking Choices: USB and Ethernet connections, or connect wirelessly with a router. Benses Rated to 500 Watts: Highest-quality lenses provide long life and higher resolutions. Broweable Home Position: Engrave oddly-shaped items easily by setting a new home position. Broweable Home Position: Engrave oddly-shaped items easily by setting a new home position. Broweable Home Position: Engrave glasses and mugs with the optional rotary. Brownpatibility with Rotary Attachment: Engrave glasses and mugs with the optional rotary. Brownpatibility with Rotary Attachment: Engrave glasses and mugs with the optional rotary. Brownpatibility with Rotary Attachment: Engrave glasses and mugs with the optional rotary. Brownpatibility with Rotary Attachment: Engrave glasses and mugs with the optional rotary. Brownpatibility with Rotary Attachment: Engrave glasses and mugs with the optional rotary. Brownpatibility with Rotary Attachment: Engrave glasses and mugs with the optional rotary. Brownpatibility with Rotary Attachment: Engrave glasses and mugs with the optional rotary. Brownpatibility with Rotary Attachment: Engrave glasses and mugs with the optional rotary. Brownpatibility with Rotary Attachment: Engrave glasses and mugs with the optional rotary. Brownpatibility with Rotary Attachment: Engrave glasses and mugs with the optional rotary. Brownpatibility with Rotary Attachment: Engrave glasses and mugs with the optional rotary. Brownpatibility with Rotary Attachment: Engrave glasses and mugs with the optional rotary. Brownpatibility with Rotary Attachment: Engrave glasses and mugs with the optional rotary. Brownpatible Rotary Attachment glasses and mugs with the optional rotary.	c	×	×
Auto Focus: Automatically focus the engraving table to the correct focal distance. Auto Focus: Automatically focus the engraving table to the correct focal distance. AD and Stamp Engraving Settings: Etch and cut stamps or create 3D curves on your engraving. AD and Stamp Engraving Settings: Etch and cut stamps or create 3D curves on your engraving. AD and Stamp Engraving Settings: Etch and cut stamps or create 3D curves on your engraving. AD and Stamp Engraving Settings: Etch and cut stamps or create 3D curves on your engraving. AD and Stamp Engraving Settings: Etch and cut stamps or create 3D curves on your engraving. AD and Stamp Engraving Settings: Etch and cut stamps or create 3D curves on your engraving. AD and Stamp Engraving Settings: Etch and cut stamps or create 3D curves on your engraving. AD and Stamp Engraving Settings: Etch and cut stamps or create 3D curves on your engraving. AD and Stamp Engraving Settings: Etch and cut stamps or create 3D curves on your engraving. AD and Stamp Engraving Settings: Etch and cut stamps or create 3D curves on your engraving. AD and Stamp Engraving Settings: Etch and cut stamps or create 3D curves on your engraving. AD and Stamp Engraving Settings: Etch and cut stamps or create 3D curves on your engraving. AD and Stamp Engraving Settings: Etch and cut stamps or create 3D curves on your engraving. AD and Stamp Engraving Settings: Etch and cut stamps or create 3D curves on your engraving. AD and Stamp Engraving Settings: Etch and cut stamps or create 3D curves on your engraving. AD and Stamp Engraving Settings: Etch and cut stamps or create 3D curves on your engraving. AD and Stamp Engraving Settings: Etch and cut stamps or create 3D curves on your engraving. AD and Stamp Engraving Settings: Etch and cut stamps or create 3D curves on your engraving. AD and Stamp Engraving Settings: Etch and cut stamps or create 3D curves on your engraving. AD and Stamp Engraving Settings or center. AD and Stamp Engraving Settings or center. AD and Stamp Engraving	c	×	×
Autor Focus: Automatically focus the engraving table to the correct focal distance. AD and Stamp Engraving Settings: Etch and cut stamps or create 3D curves on your engraving. Aletworking Choices: USB and Ethernet connections, or connect wirelessly with a router. Aletworking Choices: USB and Ethernet connections, or connect wirelessly with a router. Aletworking Choices: USB and Ethernet connections, or connect wirelessly with a router. Aletworking Choices: USB and Ethernet connections, or connect wirelessly with a router. Aletworking Choices: USB and Ethernet connections, or connect wirelessly with a router. Aletworking Choices: USB and Ethernet connections, or connect wirelessly with a router. Aletworking Choices: USB and Ethernet connections, or connect wirelessly with a router. Aletworking Choices: USB and Ethernet connections, or connect wirelessly with a router. Aletworking Choices: USB and Ethernet connections, or connect wirelessly with a router. Aletworking Choices: USB and Ethernet connections, or connect wirelessly with a router. Aletworking Choices: USB and Ethernet connections, or connect wirelessly with a router. Aletworking Choices: USB and Ethernet connections, or connect wirelessly with a router. Aletworking Choices: USB and Ethernet connections, or connect wirelessly with a router. Aletworking Choices: USB and Ethernet connections, or connect wirelessly with a router. Aletworking Choices: USB and Ethernet connections, or connect wirelessly with a router. Aletworking Choices: Use and Ethernet connections, or connect wirelessly with a router. Aletworking Choices: Use and Ethernet connections, or connect wirelessly with a router. Aletworking Choices: Use and Ethernet connections, or connect wirelessly with a router. Aletworking Choices: Use and Ethernet connections, or connect wirelessly with a router. Aletworking Choices: Use and Ethernet connections, or connect wirelessly with a router. Aletworking Choices: Use and Ethernet connections, or connections, or connections. Alet	K	×	×
BD and Stamp Engraving Settings: Etch and cut stamps or create 3D curves on your engraving. Betworking Choices: USB and Ethernet connections, or connect wirelessly with a router. Benses Rated to 500 Watts: Highest-quality lenses provide long life and higher resolutions. Broweable Home Position: Engrave oddly-shaped items easily by setting a new home position. Bred Dot Pointer: Provides a visible laser beam to help position your projects. Brompatibility with Rotary Attachment: Engrave glasses and mugs with the optional rotary. Broweasted Vector Cutting Grid: Lifts the piece being cut to reduce back-side burning. Broweasted Vacuum Table: Holds down thin sheet stock. Browner-Silent™ Cooling Fans: Quiet operation by reducing time fans are turned on. Browner-Silent Provides a visible laser beam to help position your projects. Browner-Silent™ Cooling Grid: Lifts the piece being cut to reduce back-side burning. Browner-Silent™ Cooling Fans: Quiet operation by reducing time fans are turned on. Browner-Silent™ Cooling Fans: Quiet operation by reducing time fans are turned on. Browner-Silent Provides a watter provides and provides to the laser your laser job queue organized. Browner-Silent Provides a visible laser system.	K	×	×
letworking Choices: USB and Ethernet connections, or connect wirelessly with a router. Lenses Rated to 500 Watts: Highest-quality lenses provide long life and higher resolutions. Alloveable Home Position: Engrave oddly-shaped items easily by setting a new home position. Red Dot Pointer: Provides a visible laser beam to help position your projects. Compatibility with Rotary Attachment: Engrave glasses and mugs with the optional rotary. Integrated Vector Cutting Grid: Lifts the piece being cut to reduce back-side burning. Integrated Vacuum Table: Holds down thin sheet stock. Couper-Silent™ Cooling Fans: Quiet operation by reducing time fans are turned on. Permanent Job Storage: Store as many as 10 jobs up to 2MB in size. Cob Delete at the Laser: Delete old jobs to keep your laser job queue organized. Perctor Table Crumb Tray: Easily dispose of debris from under your Vector Cutting Grid. Casy-Access Drop-Down Door: Front access door for the laser system. Radiance™ Beam Enhancing Optics: Higher-resolution optics for detailed engraving.	K	×	×
Renses Rated to 500 Watts: Highest-quality lenses provide long life and higher resolutions. Noveable Home Position: Engrave oddly-shaped items easily by setting a new home position. Red Dot Pointer: Provides a visible laser beam to help position your projects. Compatibility with Rotary Attachment: Engrave glasses and mugs with the optional rotary. Integrated Vector Cutting Grid: Lifts the piece being cut to reduce back-side burning. Integrated Vacuum Table: Holds down thin sheet stock. Super-Silent™ Cooling Fans: Quiet operation by reducing time fans are turned on. Permanent Job Storage: Store as many as 10 jobs up to 2MB in size. Super-Silent Table Crumb Tray: Easily dispose of debris from under your Vector Cutting Grid. Seasy-Access Drop-Down Door: Front access door for the laser system. Rediance™ Beam Enhancing Optics: Higher-resolution optics for detailed engraving.	K	×	×
Moveable Home Position: Engrave oddly-shaped items easily by setting a new home position. Red Dot Pointer: Provides a visible laser beam to help position your projects. Compatibility with Rotary Attachment: Engrave glasses and mugs with the optional rotary. Integrated Vector Cutting Grid: Lifts the piece being cut to reduce back-side burning. Integrated Vacuum Table: Holds down thin sheet stock. Super-Silent™ Cooling Fans: Quiet operation by reducing time fans are turned on. Permanent Job Storage: Store as many as 10 jobs up to 2MB in size. Sob Delete at the Laser: Delete old jobs to keep your laser job queue organized. Pector Table Crumb Tray: Easily dispose of debris from under your Vector Cutting Grid. Rediance™ Beam Enhancing Optics: Higher-resolution optics for detailed engraving.	K	×	×
Red Dot Pointer: Provides a visible laser beam to help position your projects. Compatibility with Rotary Attachment: Engrave glasses and mugs with the optional rotary. Integrated Vector Cutting Grid: Lifts the piece being cut to reduce back-side burning. Integrated Vacuum Table: Holds down thin sheet stock. Super-Silent™ Cooling Fans: Quiet operation by reducing time fans are turned on. Permanent Job Storage: Store as many as 10 jobs up to 2MB in size. Super-Silent Table Crumb Tray: Easily dispose of debris from under your Vector Cutting Grid. Seasy-Access Drop-Down Door: Front access door for the laser system. Rediance™ Beam Enhancing Optics: Higher-resolution optics for detailed engraving.	K	ж	×
Compatibility with Rotary Attachment: Engrave glasses and mugs with the optional rotary. Integrated Vector Cutting Grid: Lifts the piece being cut to reduce back-side burning. Integrated Vacuum Table: Holds down thin sheet stock. Super-Silent™ Cooling Fans: Quiet operation by reducing time fans are turned on. Permanent Job Storage: Store as many as 10 jobs up to 2MB in size. In the probability with Rotary Attachment: Engrave glasses and mugs with the optional rotary. In the probability with Rotary Attachment: Engrave glasses and mugs with the optional rotary. In the probability with Rotary Attachment: Engrave glasses and mugs with the optional rotary. In the probability with Rotary Attachment: Engrave glasses and mugs with the optional rotary. In the probability with Rotary Attachment: Engrave glasses and mugs with the optional rotary. In the probability with Rotary Attachment: Engrave glasses and mugs with the optional rotary. In the probability with Rotary Attachment: Engrave glasses and mugs with the optional rotary. In the probability with Rotary Attachment: Engrave glasses and mugs with the optional rotary. In the probability with Rotary Attachment: Engrave glasses and mugs with the optional rotary. In the probability with Rotary Attachment: Engrave glasses and mugs with the optional rotary. In the probability with Rotary Attachment: Engrave glasses and mugs with the options. In the probability with Rotary Attachment: Engrave glasses and mugs with the options. In the probability with Rotary Attachment: Engrave glasses and mugs with the options. In the probability with Rotary Attachment glasses and mugs with the options. In the probability with Rotary Attachment glasses and mugs with the options. In the probability with Rotary Attachment glasses and mugs with the options. In the probability with Rotary Attachment glasses and mugs with the options. In the probability with Rotary Attachment glasses and mugs with the options. In the probability with Rotary Attachment glasses and mugs wi	K	ж	×
ntegrated Vector Cutting Grid: Lifts the piece being cut to reduce back-side burning. Integrated Vacuum Table: Holds down thin sheet stock. Super-Silent™ Cooling Fans: Quiet operation by reducing time fans are turned on. Permanent Job Storage: Store as many as 10 jobs up to 2MB in size. Super-Silent™ Cooling Fans: Quiet operation by reducing time fans are turned on. Permanent Job Storage: Store as many as 10 jobs up to 2MB in size. Super-Silent™ Cooling Fans: Quiet operation by reducing time fans are turned on. Permanent Job Storage: Store as many as 10 jobs up to 2MB in size. Permanent Job Storage: Store as many as 10 jobs up to 2MB in size. Permanent Job Storage: Store as many as 10 jobs up to 2MB in size. Permanent Job Storage: Store as many as 10 jobs up to 2MB in size. Permanent Job Storage: Store as many as 10 jobs up to 2MB in size. Permanent Job Storage: Store as many as 10 jobs up to 2MB in size. Permanent Job Storage: Store as many as 10 jobs up to 2MB in size. Permanent Job Storage: Store as many as 10 jobs up to 2MB in size. Permanent Job Storage: Store as many as 10 jobs up to 2MB in size. Permanent Job Storage: Store as many as 10 jobs up to 2MB in size. Permanent Job Storage: Store as many as 10 jobs up to 2MB in size. Permanent Job Storage: Store as many as 10 jobs up to 2MB in size. Permanent Job Storage: Store as many as 10 jobs up to 2MB in size. Permanent Job Storage: Store as many as 10 jobs up to 2MB in size. Permanent Job Storage: Store as many as 10 jobs up to 2MB in size. Permanent Job Storage: Store as many as 10 jobs up to 2MB in size. Permanent Job Storage: Store as many as 10 jobs up to 2MB in size. Permanent Job Storage: Store as many as 10 jobs up to 2MB in size. Permanent Job Storage: Store as many as 10 jobs up to 2MB in size. Permanent Job Storage: Store as many as 10 jobs up to 2MB in size. Permanent Job Storage: Store as many as 10 jobs up to 2MB in size. Permanent Job Storage: Store as many as 10 jobs up to 2MB in size. Permanent Job Storage: St	K	ж	×
ntegrated Vacuum Table: Holds down thin sheet stock. Super-Silent™ Cooling Fans: Quiet operation by reducing time fans are turned on. Permanent Job Storage: Store as many as 10 jobs up to 2MB in size. Sub Delete at the Laser: Delete old jobs to keep your laser job queue organized. Sector Table Crumb Tray: Easily dispose of debris from under your Vector Cutting Grid. Sasy-Access Drop-Down Door: Front access door for the laser system. Radiance™ Beam Enhancing Optics: Higher-resolution optics for detailed engraving.	c	×	×
Super-Silent™ Cooling Fans: Quiet operation by reducing time fans are turned on. Permanent Job Storage: Store as many as 10 jobs up to 2MB in size. Sob Delete at the Laser: Delete old jobs to keep your laser job queue organized. Pector Table Crumb Tray: Easily dispose of debris from under your Vector Cutting Grid. Easy-Access Drop-Down Door: Front access door for the laser system. Radiance™ Beam Enhancing Optics: Higher-resolution optics for detailed engraving.	c	×	×
Permanent Job Storage: Store as many as 10 jobs up to 2MB in size. ob Delete at the Laser: Delete old jobs to keep your laser job queue organized. //ector Table Crumb Tray: Easily dispose of debris from under your Vector Cutting Grid. iasy-Access Drop-Down Door: Front access door for the laser system. Radiance™ Beam Enhancing Optics: Higher-resolution optics for detailed engraving.	c	×	×
ob Delete at the Laser: Delete old jobs to keep your laser job queue organized. Zector Table Crumb Tray: Easily dispose of debris from under your Vector Cutting Grid. Zasy-Access Drop-Down Door: Front access door for the laser system. Zadiance™ Beam Enhancing Optics: Higher-resolution optics for detailed engraving.	c	×	×
ector Table Crumb Tray: Easily dispose of debris from under your Vector Cutting Grid. Easy-Access Drop-Down Door: Front access door for the laser system. Radiance™ Beam Enhancing Optics: Higher-resolution optics for detailed engraving.	c	×	×
asy-Access Drop-Down Door: Front access door for the laser system. Radiance™ Beam Enhancing Optics: Higher-resolution optics for detailed engraving.	K	×	×
Radiance™ Beam Enhancing Optics: Higher-resolution optics for detailed engraving.	K	×	×
	K	×	ж
asy-Access Storage Stand: Included wheeled, free-standing cart for easier access		×	×
asy-necess storage stand. Included whiceled, hec-standing cart for easier access.			×

Radiance™ High-Resolution Optics

Our Radiance™ High-Resolution Optics help us produce the sharpest laser beam in the industry, which provides the most detailed engraving and cutting results available. After the laser beam leaves the laser tube, it passes through a set of two optical components that straighten and expand the beam. This set of optics dramatically reduces beam divergence and produces a laser beam that maintains its size and straightness across the entire engraving table.

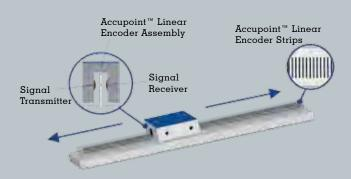
Our Radiance High-Resolution Optics Provide:

- A more uniform spot, which results in more detailed engravings. In systems that don't feature Radiance Optics, the beam diverges and you'll see less detailed engravings in the corner of the table. Epilog's Radiance Optics ensure a consistent result across the entire table.
- Smaller spot size: A smaller spot size means you can produce finer detail in engraving and cutting applications.
- Rounder spot size: A laser spot that is as close to circular as possible produces laser characteristics that are the same in both the X and Y directions, providing crisper, more consistent engraving and cutting.
- Higher power density: When focused to a smaller spot, the beam's power density increases for more power in a smaller area, and a deeper, darker mark.

Epilog Legend Series Laser Systems

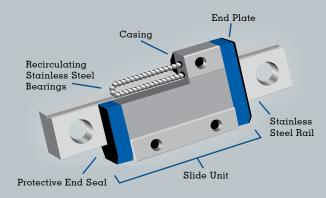
The Precision of the Accupoint™ Motion Control System

Firing the laser in the right place at the right time is the concept behind the Legend Accupoint™ Motion Control Technology. While it's easy to see the extraordinary level of detail in our engravings at any resolution, the engineering behind our equipment is what makes this accuracy possible. At 1200 dpi, the entire motion control system is moving in increments as small as .00008″ (.02 mm), which is the result of a special blend of high-quality components available only in the Legend Series.



Linear Encoder

For the most precise method of determining the laser position, the Accupoint system utilizes linear encoders. These encoders provide critical timing information that synchronizes the motion control system to the firing of the laser. Mounted directly to the moving carriage, the linear encoders provide crisp, clean images, even at the highest speeds.



Long-Lasting Stainless Steel Bearings

Epilog's bearings provide the accuracy, repeatability and precision that demanding laser applications require. Built with at least 64 stainless steel bearings in each slider unit, our long-lasting bearings can operate at the highest speeds, day in and day out without worry about failure, replacement, or the inevitable wobble that less robust bearing systems experience.




Servo Motors

The ability of a motor to move smoothly at high speeds is a key component to the Accupoint system. Closed-loop, DC servo motors are known for their incredibly fast acceleration and deceleration speeds, as well as their ability to operate without the cogging seen in less accurate motors.

Integrated Vector Cutting Grid and Vacuum Table

The Vector Cutting Grid is integrated into every Legend Series laser and is a robust 1" (25.4 mm) thick. Simply remove the Task Plate and place the Vector Cutting Grid in the system to dramatically reduce backside burning of the material being cut. The Vacuum Hold-Down Table uses the air from under your exhaust fan to hold thin sheet stock flat.



Components

of the

Accupoint System

Accessories of the Epilog Legend Series

Rotary Attachment

This handy attachment gives you the ability to engrave mugs, bottles, glasses, flashlights, vases, and other cylindrical items.

Designed for ease of use, you can quickly engrave a glass, move to a wine bottle, then to a vase without removing the attachment. Place your item on the rotary and start engraving!









Air Compressor

Epilog's optional Air Compressor is available to work with the included Air Assist feature of the laser systems. Direct a constant stream of air to your cutting surface to remove heat and combustible gases from the work area.

This high-quality air compressor unit feeds 30 psi of air through the Air Assist structure, giving you the best cutting results available. The rubber, vibration-dampening feet reduce the noise level of the compressor, and connection is a breeze with our quick-connect inlet and outlet ports on the compressor and the laser system.



Mini Laser Stand

If you prefer to have a free-standing Mini 18 or 24, you can add this wheeled cart, specially designed for the Mini Laser line. It will allow you to quickly and easily move your machine throughout your work environment.

Vector Pin Table

The Vector Pin Table incorporates moveable pins designed to raise and support the areas of a piece of material that won't be cut. This helps ensure you receive the cleanest side cuts from your laser system.

Optional Lenses

1.5" Lens: High-Resolution Engraving

Although the standard 2.0" lens on the Legend Series provides amazing detail (including the stunning Aztec calendar sample), our 1.5" lens assembly has been designed for the highest resolution engraving and etching of extremely small fonts.

4.0" Lens (Mini 24 and Helix Laser)

The 4.0" lens produces a focused beam over a longer vertical distance, which makes it ideal when engraving within a recessed area of a product, such as inside a bowl or plate.

12

Epilog Fusion Laser



Epilog Fusion 32 Laser

The Fusion 32 Laser is outfitted with our new motion control system for higher speeds and the best edge quality when cutting. This will change what you expect from a laser! We're excited for you to try out our premier laser with unmatched speeds and cutting quality.

- * 32" x 20" x 14.25" (813 x 508 x 362 mm) engraving area.
- Power choices up to 75 watts.
- Exceptional flame polished edge cuts.
- * Robust table lifts 100 lbs. (45.4 kg).



Epilog Fusion 40 Laser

The newest product in our line up is the Fusion 40 Laser. Featuring an incredibly large 40° x 28° (1016 x 711 mm) table, you'll be able to work with even the largest products that you need to engrave.

- Our largest engraving and cutting table.
- 40" x 28" x 13.25" (1016 x 711 x 362 mm) work area.
- Power choices up to 120 watts.
- Drop-down front door and removable exhaust panel.



Curved Glass Window with LED Lighting

There is nothing better than watching the magic of the laser in action, so we've added a large, curved glass window and LED lit work area to allow you to see everything that is happening inside the laser system. The LED lighting will also assist you in setting up projects in even the darkest work areas.



High-Speed, Brushless Servo Motors

The Fusion's high-speed, brushless servo motors are more robust than ever before. These powerful, industrial motors are the longest lasting on the market and are built to withstand the most rigorous engraving jobs while maintaining a low operating temperature.

These provide the industry's highest resolution at 16,000 encoder counts per revolution.

Features of the Epilog Fusion Laser

Made-in-the-USA Quality: Designed, engineered and built in Golden, CO.	Fusion 32	Fusion 40
Epilog Control Center™: Job management software including job time estimator/recorder.	×	x
Laser Dashboard™: Our print driver where you can choose from many engraving features.	×	×
Mac and PC Drivers: Print to the laser directly from your Mac or PC.	×	x
Joystick Controls: Move the laser head and run the laser directly from the control panel.	×	×
Large Tempered Glass Door: Oversized door for better viewing of the engraving project.	x	×
LED Lighting: Bright LED lighting inside the machine.	×	×
Strong Steel Chassis: 10x more rigid than any of our other systems.	×	×
Rotary Encoders: Extremely accurate at 16,000 counts per revolution.	×	×
Self-Lubricating Bearings: Stainless steel bearings designed to last the life of the machine.	×	×
Precision Drive Belts: Strong drive belts with Kevlar on the x-axis and steel cord on the y-axis.	×	×
Pneumatic Assist Crash Bar: Protects x-axis from user error if table rises too high.	×	×
Waveguide Laser Tubes: Long lasting, all-metal tubes for the best engraving quality.	×	x
Advanced Vector Controls: Adjust power compensation and speed for highest cutting quality.	×	×
Laminar Air Flow: Streamlined air flow for the most efficient smoke and vapor removal.	×	x
High-Speed, Brushless DC Servo Motors: Withstands the most rigorous engraving jobs at high speeds.	×	x
Raster/Vector Color Mapping: Change your speed and power by using color settings.	×	×
Air Assist: Remove heat and combustible gases from the cutting surface.	×	x
3D and Stamp Engraving Settings: Etch and cut stamps or create 3D curves on your engraving.	×	×
Networking Choices: USB and Ethernet connections, or connect wirelessly with a router.	×	x
Lenses Rated to 500 Watts: Highest-quality lenses provide long life and higher resolutions.	×	x
Moveable Home Position: Engrave oddly-shaped items easily by setting a new home position.	×	×
Red Dot Pointer: Provides a visible laser beam to help position your projects.	×	×
Compatibility with Rotary Attachment: Engrave glasses and mugs with the optional rotary.	×	x
Super-Silent™ Cooling Fans: Quiet operation by reducing time fans are turned on.	×	×
Job Delete at the Laser: Delete old jobs to keep your laser job queue organized.	×	×
Easy-Access Drop-Down Door: Front access door for the laser system.	×	×
Removable Back Exhaust Panel: Provides easy cleaning of the exhaust plenum.	×	x
Radiance™ Beam Enhancing Optics: Higher resolution optics for detailed engraving.	×	×
Easy-Access Storage Stand: Wheeled, free-standing cart for easier access.	×	×
Emergency Stop Button: Stop the laser immediately with this front-positioned button.	×	×



Joystick Control

The Fusion's newly designed control panel puts the control of the laser in your hands - quite literally! The intuitive joystick control on the Fusion allows you to easily raise and lower the table, move and reset your home position, use the jog feature and much more. You can even fire the laser directly from the control panel! Additionally, this user-friendly control allows you to quickly and easily access all of the menu functions within the laser.

Press and Engrave!

Want to cut a piece of scrap material? It's never been easier than with our Joystick Cutting feature. Engage the laser with the press of a button, then use the joystick control to move the laser head wherever you want. Cut through materials, or even test your skill by writing your name!

Epilog Fusion Laser

Advanced Motion Control

By redesigning our motion control system, you can now achieve the best edge quality on laser-cut acrylic that we've ever seen on a small-format laser system. The premier motion control also provides the fastest cutting on thin materials with improvements in cutting speeds up to 150% on 1/8'' (3 mm) wood!



Mac® and PC Drivers

Along with our Windows® driver, we are proud to offer the first ever Mac driver created for a laser system. Designed for the Fusion Laser Series, it allows laser operators to seamlessly print from a Mac computer to Epilog's Fusion series. Now you can design and print to the Fusion Laser from your favorite Mac or Windows program!



Epilog Control Center[™]

For the most advanced project management, we've designed the Epilog Control Center™ to communicate with the laser bidirectionally. When you enable the ECC, you'll be able to use a job time estimator and recorder that will provide you with an estimated amount of time to run a job as well as saved jobs you've run in the past. You'll also be able to use interactive positioning features to set precise table coordinates and table height.



Incredibly Strong, Rigid Chassis

By designing an all-steel chassis that can withstand the fastest laser head movement, we've improved our motion control system, cutting quality and even our engraving speed. The chassis on the Fusion is 10 times stronger than on any of our other systems and it shows in the results!





Drop-Down Front Door

Parts placement in the Fusion Laser can be easily accomplished by placing the part or tray of parts through the hinged, front-access door. This safety-interlocked door provides fast and efficient parts placement and removal.



Removable Exhaust Panel

Keeping your machine free of debris is the key to a long-lasting system. One of the areas of the system most prone to dirt collection is the exhaust plenum. On the Fusion Laser you can easily remove the exhaust panel with a few simple screws for easy access to clean the back of the system.

Accessories of the Epilog Fusion Laser

Rotary Attachment

Epilog offers two types of Rotary Attachments for the Fusion Laser Series. The Standard Style Rotary is great for general-purpose cylindrical shapes, including glasses, mugs and wine bottles. For more demanding applications we offer the 3-Jaw Chuck Style Rotary Attachment for projects when you need to mechanically clamp a cylinder or oddly-shaped, non-cylindrical item.



Incorporate the gridded cutting table when cutting through materials. By raising the materials when cutting off the table you'll be able to reduce the back-side burning on the material.


Air Compressor

Available to work with the included Air Assist feature, the compressor will direct a constant stream of air to the cutting surface to remove heat and combustible gases.

Vector Pin Table

The Pin Table incorporates moveable pins designed to raise and support the areas of a piece of material that won't be cut. This helps ensure you receive the cleanest side cuts from your laser system.





Optional Lenses

1.5" Lens: High-Resolution Engraving

For engraving small fonts and some high-resolution engraving.

4.0" Lens

Ideal when engraving within a recessed area of a product or for cutting thicker materials.

Cone Lens

For cutting through thicker hardwoods and acrylics.

Epilog Fiber Laser Series



A Different Wavelength for Metal Etching and Plastic Marking

Epilog also offers fiber laser systems. Featuring an air-cooled ytterbium fiber laser source, these are the ideal systems for direct metal etching and marking, as well as plastic marking of engineered plastics. Operating at a wavelength of 1062 nanometers with a flying-optic design, the FiberMark Laser etches directly into metal and marks a wide variety of plastics with an incredibly simple interface that allows you to print to the laser from almost any Windows®-based software, including AutoCAD, BarTender, CorelDRAW and Illustrator.





The Epilog FiberMark 24 Laser

Our original FiberMark featuring a large work table and the ability to etch directly on metal and plastics.

- 24" x 12" x 5" (406 x 305 x 127 mm) work area.
- Power choices of 10 to 50 watts.
- 30% less expensive than a traditional YAG laser.
- Mark all types of metals and many plastics.



The Epilog FiberMark Fusion Laser

Larger work area and higher marking speeds make this laser a great choice for customers needing a larger work area and more throughput.

- 32" x 20" x 13.25" (812 x 508 x 336 mm) work area.
- Advanced laser vector marking capabilities.
- Higher marking speeds across the table.
- Large viewing door with LED lighting.
- Job management software with job time estimator/ recorder and interactive positioning features.

FiberMark Technical Specifications

	FiberMark 24	FiberMark Fusion		
Max Marking Area	24" x 12" (610 x 305 mm)	32" x 20" (812 x 508 mm)		
Max Material Thickness	5.0" (127 mm)	13.25" (336 mm)		
Standard Features	3" (76.2 mm) focus lens, relocatable home position, variable focus control, internal LED lighting, front and top access doors.	5" (127 mm) focus lens, relocatable home position, variable focus control, internal LED lighting, front and top access doors.		
Intelligent Memory Buffer	Store unlimited files up to 64 MB. Rolling buffer allows files of any size to be used.			
Operating Modes	Optimized raster, vector or combined raster/vector mode.			
Motion Control	High-speed, continuous loop, DC servomotors using linear and rotary encoding technology for precise positioning.			
X-Axis Bearings	Ground and polished stainless steel long-lasting bearing system.			
Belts	Doublewide Kevlar drive belts. Doublewide Kevlar (x-axis) and steel core (y-axis) belts.			
Resolution	User controlled choice from 75 to 1200 dpi.			
Speed/Power	Computer or machine controlled speed and power in 1% increments to 100%.			
Print Interface	10 Base-T Ethernet or USB Connection. Compatible with 32-bit and 64-bit Windows® XP / Vista / 7 / 8			
Size (W,D,H)	34.5" x 24.5" x 16" (876 x 622 x 406 mm)	52.5" x 35.5" x 40.75" (1334 x 886 x 1035 mm)		
Electrical Requirements	Auto-switching power supply accommodates 110 to 240 volt, 50 or 60 Hz, single phase, 15 amp AC.			
Ventilation	External exhaust to the outside required	External exhaust to the outside required		
	via single 4" (101.6 mm) output port.	via single 4" (101.6 mm) output port.		
Laser Source Tec	chnical Specifications			
Laser Type	Solid State Pulsed Ytterbium (Yb) Fiber Laser (air cooled, includes collimator).			
Laser Power	10, 20, 30, or 50 watt pulsed			
Wavelength	1062 nm			
Mode of Operation	Pulsed 20-100 kHZ			



Beam Quality

Create Multiple Marks with One Laser

Are you looking for a mirrored look to your metal etching? Or polished? Or annealed? With the FiberMark you can create each of these marks on metal by simply adjusting the speed, power, focus or frequency settings in the Laser Dashboard print driver.

High-Volume, Multi-Piece Parts Marking

M2 < 1.1

Parts placement in the FiberMark can be easily accomplished by placing the part or tray of parts through the top window door, or through the hinged front-access door of the laser system. Both of these safety-interlocked doors provide fast and efficient parts placement and removal.





Receive a FiberMark Brochure

If you would like to see a full catalog on our FiberMark Laser Series along with engraved samples, visit www.epiloglaser.com/fibermark.

Laser System Classification

Epilog Zing Laser Series

Epilog Legend Laser Series



Class 2 Laser Product - 1 mW CW MAXIMUM 600-700 nm

Technical specifications and product configurations subject to change without notice.









	and the state of t	pulsegonament manustratura (gesleg		S S S S		1 to
	Epilog Zing 16 Laser	Epilog Zing 24 Laser	DO DO	Epilog Mini 18 Laser	Epilog Mini 24 Laser	Epilog Helix Laser
Maximum Engraving Area	16" x 12" (406 x 305 mm)	24" x 12" (610 x 305 mm)		18" x 12" (457 x 305 mm)	24" x 12" (610 x 305 mm)	24" x 18" (610 x 457 mm)
Max Material Thickness	4.5" (114 mm)	7.75" (197 mm)		4" (102 mm). Remove table for 6" (152 mm) depth and 17.5" x 10" (444 x 254 mm) engraving area.	5.5" (140 mm). Remove table for 8" (203 mm) depth and 23.5" x 11.75" (597 x 298 mm) engraving area.	8.5" (216 mm). Remove table for 11" (279 mm) depth and 23.5" x 17" (597 x 432 mm) engraving area.
Laser Tube Wattages	30 and 40 watt, CO2, air-cooled, all-metal Waveguide tube, 1062 micrometers.	30, 40, 50 and 60 watt, CO2, air-cooled, all-metal Waveguide tube, 1062 micrometers.		30 and 40 watts, CO2, air-cooled, all-metal Waveguide tube, 1062 micrometers.	30, 40, 50, and 60 watts, CO2, air-cooled, all-metal Waveguide tube, 1062 micrometers.	30, 40, 50, 60, and 75 watts, CO2, air-cooled, all-metal Waveguide tube, 1062 micrometers.
Standard Features	Air Assist, motorized table, Red Dot Pointer, 2" (51 mm) focus lens, relocatable home, Laser Dashboard, shielded roller bearing assembly, Super-Silent Cooling Fans	Zing 16 features, plus Radiance High-Definition Optics, easy access drop-down door, laser head parking, Super- Silent Cooling Fans		Air Assist, Auto Focus, Red Dot Pointer, Integrated Vector Grid & Vacuum Table, 2" (51 mm) focus lens, relocatable home position, permanent job save with 10, 2 MB files, easy-access drop-down door, Super- Silent Cooling Fans	Radiance™ High Definition Optics, Air Assist, Auto Focus, Red Dot Pointer, Integrated Vector Grid & Vacuum Table, 2" (51 mm) focus lens, relocatable home position, permanent job save with 10, 2 MB files, easy-access drop-down door, Super-Silent Cooling Fans	Radiance™ High Definition Optics, Air Assist, Auto Focus, Red Dot Pointer, Integrated Vector Grid & Vacuum Table, 2" (51 mm) focus lens, relocatable home position, permanent job save with 10, 2 MB files, easy-access drop-down door, integrated floor stand, Super-Silent Cooling Fans
Intelligent Memory Buffer	Store in a buffer unlimited files up to 64 MB. Rolling buffer allows files of any size to be engraved.			Store in a buffer unlimited files up to 64 MB. Rolling buffer allows files of any size to be engraved.		
Operating Modes	Optimized Raster, Vector and Combined mode.			Optimized Raster, Vector and Combined mode.		
Motion Control System X-Axis Bearings	High-speed micro stepper motors. Shielded roller bearing assembly on a ceramic-coated aluminum guide rail.			High-speed, continuous-loop, DC servomotors using linear and rotary encoding technology for precise positioning. Ground and polished stainless steel long-lasting bearing system.		
Belts	Advanced B-style Kevlar belts.			Advanced B-style double-wide Kevlar precision	n drive belts.	
Resolution Speed and Power Control	User-controlled from 100 to 1000 dpi. Computer controlled speed and power in 1% increments to 100%. Color mapping feature links Speed, Power,			User controlled from 75 to 1200 dpi. Computer controlled speed and power in 1%	increments to 100%. Color mapping feature links Sp	peed, Power, Frequency, Raster/Vector mode, and
(engraving depth)	Frequency, Focus, and Raster/Vector mode settings to any RGB color.			Air Assist On/Off settings to any RGB color.		
Print Interface	10Base-T Ethernet or USB connection. Compatible with Windows XP/Vista/7/8.			10Base-T Ethernet or USB connection. Compatible with Windows XP/Vista/7/8.		
Size (W x D x H)	28.75" x 22.125" x 11.75" (W x D x H) (730 x 562 x 298 mm)	38" x 27.25" x 15" (W x D x H) (965 x 692 x 381 mm)		27.8" x 26" x 13.5" (W x D x H) (706 x 660 x 343 mm)	34.5" x 26" x 16" (W x D x H) (876 x 660 x 406 mm)	36.5" x 32" x 39.8" (W x D x H) (927 x 813 x 1011 mm)
Weight	95 lbs. (43 kg)	140 lbs. (64 kg)		70 lbs. (32 kg) - 100 lbs. (45.5 kg) w/stand	90 lbs. (41 kg) - 120 lbs. (55 kg) w/stand	180 lbs. max (82 kg)
Electrical Requirements	Auto-switching power supply accommodates 110 to 240 volts, 50 or 60 Hz, single phase, 15 amp AC.			Auto-switching power supply accommodates	110 to 240 volts, 50 or 60 Hz, single phase, 15 amp	AC.
Ventilation System	400 CFM (680 m³/hr) external exhaust to the outside or internal filtration unit is required. There is one output port, 4" (102 mm) in diameter.			400 CFM (680 m³/hr) external exhaust to the required. There is one output port, 4" (102 mi		650 CFM (1104 m³/hr) external exhaust to the outside or internal filtration unit is required. There is one output port, 4" (102 mm) in diameter.

Epilog Fusion Laser Series





	*	4			
	Epilog Fusion Laser	Epilog Fusion 40 Laser			
Maximum Engraving Area	32" x 20" (812 x 508 mm)	40" X 28" (1016 X 711 mm)			
Max Material Thickness	14.25" (361 mm)	13.25" (336 mm)			
Laser Tube Wattages	30, 40, 50, 60, or 75 watt, CO2, air-cooled, all-metal Waveguide tube, 1062 micrometers.	30, 40, 50, 60, 75, or 120 watt, CO2, air-cooled, all-metal Waveguide tube, 1062 micrometers.			
Standard Features	Radiance™ High Definition Optics, Air Assist, Red Dot Pointer, 2" (51 mm) focus lens, relocatable home position, LED lighting, integrated floor stand, brushless servo motors, Super-Silent Cooling Fans, joystick controls, removable exhaust				
Intelligent Memory Buffer	Store unlimited files up to 64 MB. Rolling buffer allows files of any size.				
Operating Modes	Optimized Raster, Vector and Combined mode.				
Motion Control System	High-speed, continuous-loop, brushless DC servomotors using rotary encoding technology for precise positioning.				
X-Axis Bearings	Ground and polished, stainless steel, teflon coated, self-lubricating bearings.				
Belts	Advanced B-style Kevlar belts (x-axis) steel cord (y-axis).				
Resolution	User-controlled from 75 to 1200 dpi.				
Speed and Power Control (engraving depth)	Computer controlled speed and power in 1% increments to 100%. Color mapping links Speed, Power, Frequency, Focus, and Raster/Vector mode settings to any RGB color.				
Print Interface	10Base-T Ethernet or USB connection. Compatible with Windows XP/Vista/7/8 and Mac OS X 10.7 and up.				
Size (W x D x H)	52.5" x 35.5" x 40.75" (W x D x H) (1334 x 851 x 1035 mm) 34.25" (870 mm) deep with Exhaust Plenum.	60.5" x 41.25" x 42.25" (W x D x H) (1537 x 1048 x 1073 mm) 43" (1092 mm) deep with Exhaust Plenum.			
Weight	500 lbs. (227 kg)	643 lbs. (292 kg)			
Electrical Requirements	Auto-switching 110 to 240 volts, 50 or 60 Hz, single phase, 15 amp AC.				
Ventilation System	650 CFM (1104 m³/hr) external exhaust to the outside or internal filtration unit is required. There are two output ports, 4" (102 mm) in diameter.				
Laser System Classification	Class 2 Laser Product - 1 mW CW MAXIMUM 600-700 nm				

For system pricing information and to set up your personal demonstration, call your local distributor. To find your distributor, visit www.epiloglaser.com/distributors.htm

20

Class 2 Laser Product - 1 mW CW MAXIMUM 600-700 nm



Outstanding Customer Support

Before, During and After the Sale

Technical Support Team

Epilog's tech support staff is by far the best in the industry. When you call or email our support team, one of our trained and experienced technicians will get you up and running as quickly as possible. We even have a live-chat feature so you can get help troubleshooting right at your computer. Known for being exceptionally professional and knowledgeable, our technical support staff is the best around.

Laser Focus Newsletter

As an Epilog Laser owner you will begin to receive our popular Laser Focus newsletter filled with company news, stories about successful customers, and how-to and project articles.



Virtual Training Suite

When you purchase an Epilog Laser system, you automatically gain access to our comprehensive online Virtual Training Suite. Here you'll find videos, demonstrations and simple project guidelines and instructions to help you get started with your laser.

Sample Club - Download Project Files

Need an idea for a new product offering or project? Check out Epilog's Sample Club! Each month we add new projects Epilog owners can download for free! We provide the file, instructions and settings. Whether you use these ideas on their own or they spark another creative project, the Sample Club provides over 100 projects to choose from.

